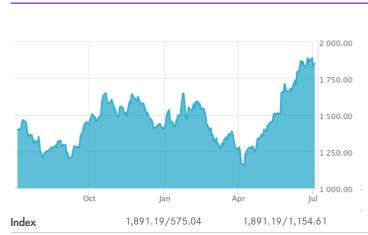


MarketVector[™] Global Nuclear Energy Index

The MarketVector[™] Global Nuclear Energy Index (MVNLRI) tracks the performance of the largest and most liquid companies in the global uranium and nuclear energy industries. This is a modified market cap-weighted index, and only includes companies that generate at least 50% of their revenue from uranium and nuclear energy. MVNLRI covers at least 90% of the investable universe.



Key Features

Size and Liquidity Requirements

Full MCap of at least 150 mln USD. Three month average-daily-trading volume of at least 1 mln USD at a review and also at the previous two reviews. At least 250,000 shares traded per month over the last six months at a review and also at the previous two reviews.

Pure-Play

Companies have to generate at least 50% revenues from nuclear energy segment.

Diversification

Company weightings are capped at 8%.

Review

Quarterly.

Index Data

INDEX PARAMETERS			FUNDAMENTALS*		ANNUALISED PERFORMANCE*		
Launch Date	30 Jun 2025	Components	25	Price/Earnings Trailing	55.92	1 Month	10.23%
Туре	Hard Asset	Volatility (250 days)	32.53	Price/Book	2.62	1 Year	32.10%
Currency	USD	Full MCap bn USD	315.96	Price/Sales	3.86	3 Years	27.95%
Base Date	29 Dec 2006	Float MCap bn USD	198.14	Price/Cash Flow	11.12	5 Years	20.57%
Base Value	1,000.00	Correlation* (250 days)	0.00	Dividend Yield	1.37	Since Inception	3.39%
		*_		* as of 30 Jun 2025		* Total Return Net Index	

Sector Weightings

11 7 5	43.30% 33.00% 20.16%
,	
5	20.16%
1	1.96%
1	1.59%
	1

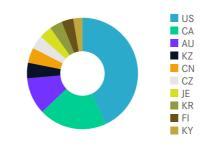
FACTSHEET

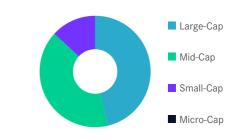
MarketVector Indexes

MarketVector[™] Global Nuclear Energy Index

Country and Size Weightings

Country	Count	Weight
United States	9	43.12%
Canada	5	19.79%
Australia	4	10.67%
Kazakhstan	1	4.55%
China	1	4.39%
Czechia	1	3.96%
Jersey	1	3.73%
South Korea	1	3.68%
Finland	1	3.45%
Cayman Islands	1	2.67%





Size	Count	Weight
Large-Cap (> 6 bn)	9	46.39%
Mid-Cap (1.5 bn - 6 bn)	10	40.45%
Small-Cap (0.2 bn - 1.5 bn)	6	13.16%
Micro-Cap (0.0 bn - 0.2 bn)	0	0.00%

Index Components

Top Components by Weight	Country	Weight	
CONSTELLATION ENERGY CORPORATION	US	8.03%	
CAMECO CORP	CA	7.29%	
BWX TECHNOLOGIES INC	US	5.94%	
PUBLIC SVC ENTERPRISE	US	5.51%	
CENTRUS ENERGY CORP	US	4.70%	
DENISON MINES CORP	CA	4.68%	
NAK KAZATOMPROM AO	KZ	4.55%	
URANIUM ENERGY CORP	US	4.46%	
CGN POWER CO LTD	CN	4.39%	
NEXGEN ENERGY LTD	CA	4.33%	
PG&E CORP	US	4.31%	
PALADIN ENERGY LTD	AU	4.16%	
Subtotal		62.37%	

Best Performing Components	YTD	1 Day
OKLO INC	153.04%	4.66%
CGN MINING CO LTD	57.11%	2.38%
CAMECO CORP	42.12%	2.26%
NANO NUCLEAR ENERGY ORD	35.01%	2.00%
NUSCALE POWER CORP	100.11%	1.90%

Worst Performing Components	YTD	1 Day
BOSS ENERGY LIMITED	82.34%	-5.86%
DEEP YELLOW LTD	60.65%	-2.58%
YELLOW CAKE PLC	11.19%	-2.11%
KEPCO ENGINEERING CONST (KOREA) ORD	90.61%	-2.04%
ENERGY FUELS INC	20.27%	-1.44%

Symbols

	Symbol	ISIN	WKN	Sedol	Bloomberg	Reuters	Telekurs
Price Return	MVNLRI	DE000SLORDR6	SLORDR	BVN58K4	MVNLRI	.MVNLRI	146429177
Total Return Net	MVNLRITR	DE000SL0RDS4	SLORDS	BVN58L5	MVNLRITR	.MVNLRITR	146429225
Total Return Gross	_	-	-	-	-	-	-

MarketVector Indexes

MarketVector[™] Global Nuclear Energy Index

For further information visit www.marketvector.com

Nothing on this factsheet shall be considered a solicitation to buy or an offer to sell a security, or any other product or service, to any person in any jurisdiction where such offer, solicitation, purchase or sale would be unlawful under the laws of such jurisdiction. Neither MarketVector Indexes GmbH nor any of its licensors makes any warranties or representations, express or implied, to the user with respect to any of the data contained herein. The data is provided for informational purposes only, and the Company shall not be responsible or liable for the accuracy, usefulness or availability of any information transmitted or made available through it. The MarketVectorTM family of indexes (MarketVectorTM, Bluestar[®], MVIS[®]) is protected through various intellectual property rights and unfair competition and misappropriation laws. MVIS[®] is a registered trademark of Van Eck Associates Corporation that has been licensed to MarketVector Indexes GmbH. MarketVectorTM and MarketVector IndexesTM are pending trademarks of Van Eck Associates Corporation. BlueStar[®], BlueStar Indexes[®], BlGI[®] and BlGITech[®] are trademarks of MarketVectorTM have to the value of a particular MarketVectorTM Index and for all use of the MarketVectorTM name or name of the MarketVectorTM Index in the marketing of the product.