

MarketVector™ Global Nuclear Innovators Index

The MarketVector™ Global Nuclear Innovators Index is a thematic index tracking the performance of companies involved in nuclear energy technology and infrastructure.

Key Features



Size and Liquidity Requirements

Full MCap of at least 100 mln USD. Three month average-daily-trading volume of at least 1 mln USD at a review and also at the previous two reviews. At least 250,000 shares traded per month over the last six months at a review and also at the previous two reviews.

Universe

Companies have to generate at least 50% revenues from the nuclear energy technology and infrastructure segment.

Diversification

Company weightings are capped at 30%.

Review

Quarterly.

Index Data

INDEX PARAM	METERS		
Launch Date	31 Jan 2025	Components	7
Туре	Sector	Volatility (250 days)	50.29
Currency	USD	Full MCap bn USD	23.44
Base Date	31 Dec 2020	Float MCap bn USD	16.02
Base Value	1,000.00	Correlation* (250 days)	0.00

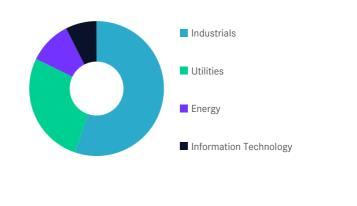
FUNDAMENTALS*	
Price/Earnings Trailing	-29.14
Price/Book	10.29
Price/Sales	5.69
Price/Cash Flow	33.34
Dividend Yield	0.34
* as of 31 Jan 2025	

1 Month	19.95%
1 Year	95.14%
3 Years	35.14%
5 Years	-
7 Years	47.97%

ANNUALISED PERFORMANCE*

Sector Weightings

Sector	Count	Weight
Industrials	4	55.21%
Utilities	1	27.03%
Energy	1	10.29%
Information Technology	1	7.47%



as of 31 Jan 2025

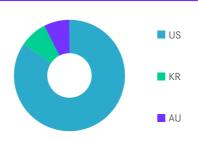
^{*} Total Return Net Index

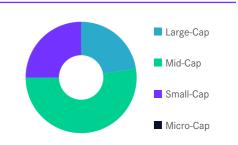


MarketVector[™] Global Nuclear Innovators Index

Country and Size Weightings

Country	Count	Weight
United States	5	84.59%
South Korea	1	7.95%
Australia	1	7.47%





Size	Count	Weight
Large-Cap (> 6 bn)	1	22.44%
Mid-Cap (1.5 bn - 6 bn)	3	52.52%
Small-Cap (0.2 bn - 1.5 bn)	3	25.03%
Micro-Cap (0.0 bn - 0.2 bn)	0	0.00%

Index Components

Top Components by Weight	Country	Weight
OKLO INC	US	27.03%
BWX TECHNOLOGIES INC	US	22.44%
NUSCALE POWER CORP	US	17.55%
CENTRUS ENERGY CORP	US	10.29%
KEPCO ENGINEERING CONST (KOREA) ORD	KR	7.95%
SILEX SYSTEMS LTD	AU	7.47%
NANO NUCLEAR ENERGY ORD	US	7.27%
Subtotal		100.00%

Best Performing Components	YTD	1 Day
KEPCO ENGINEERING CONST (KOREA) ORD	31.39%	4.36%
OKLO INC	120.87%	2.09%
SILEX SYSTEMS LTD	17.33%	0.03%
BWX TECHNOLOGIES INC	-0.04%	-0.85%
CENTRUS ENERGY CORP	20.70%	-1.80%

Worst Performing Components	YTD	1 Day	
NUSCALE POWER CORP	28.17%	-3.65%	
NANO NUCLEAR ENERGY ORD	48.91%	-2.70%	
CENTRUS ENERGY CORP	20.70%	-1.80%	
BWX TECHNOLOGIES INC	-0.04%	-0.85%	
SILEX SYSTEMS LTD	17.33%	0.03%	

Symbols

	Symbol	ISIN	WKN	Sedol	Bloomberg	Reuters	Telekurs
Price Return	MVNLRX	DE000SL0P3N3	SL0P3N	BSB7SG7	MVNLRX	.MVNLRX	141721220
Total Return Net	MVNLRXTR	DE000SL0P3P8	SL0P3P	BSB7SJ0	MVNLRXTR	.MVNLRXTR	141722718
Total Return Gross	-	-	-	-	-	-	-



MarketVector[™] Global Nuclear Innovators Index

For further information visit www.marketvector.com

Nothing on this factsheet shall be considered a solicitation to buy or an offer to sell a security, or any other product or service, to any person in any jurisdiction where such offer, solicitation, purchase or sale would be unlawful under the laws of such jurisdiction. Neither MarketVector Indexes GmbH nor any of its licensors makes any warranties or representations, express or implied, to the user with respect to any of the data contained herein. The data is provided for informational purposes only, and the Company shall not be responsible or liable for the accuracy, usefulness or availability of any information transmitted or made available through it. The MarketVectorTM family of indexes (MarketVectorTM, Bluestar[®]), MVIS[®]) is protected through various intellectual property rights and unfair competition and misappropriation laws. MVIS[®] is a registered trademark of Van Eck Associates Corporation that has been licensed to MarketVector Indexes GmbH. MarketVectorTM and MarketVector IndexesTM are pending trademarks of Van Eck Associates Corporation. BlueStar[®], BlueStar Indexes[®], BIGI[®] and BIGITech[®] are trademarks of MarketVector Indexes GmbH. You require a licence to launch any product whose performance is linked to the value of a particular MarketVectorTM Index and for all use of the MarketVectorTM name or name of the MarketVectorTM Index in the marketing of the product.