December 2024

# Best Performers

Chartpack

20.43%

BlueStar® US Machine Learning and Quantum Computing Index

3.41%

BlueStar® Israel Domestic Exposure Index

25.08%

MarketVector<sup>™</sup> TRON VWAP Close Index 0.47%

MVIS® US Investment Grade Floating Rate Index

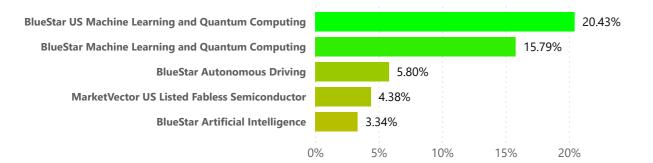
1.803



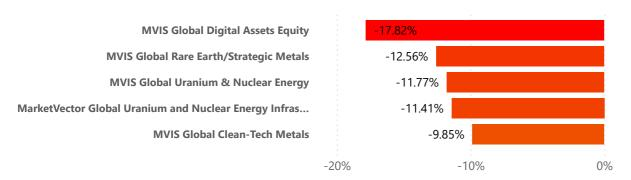
# **Top/Bottom Sector Indexes Performance [Dec-2024]**



**Top 5: Monthly Returns** 



#### **Bottom 5: Monthly Returns**







- BlueStar US Machine Learning and Quantum Co...
- BlueStar Machine Learning and Quantum Compu...
- BlueStar Autonomous Driving
- MarketVector US Listed Fabless Semiconductor
- BlueStar Artificial Intelligence
- MVIS Global Digital Assets Equity
- MVIS Global Rare Earth/Strategic Metals
- MVIS Global Uranium & Nuclear Energy
- MarketVector Global Uranium and Nuclear Energ...
- MVIS Global Clean-Tech Metals



69.88%

64.70%

63.55%

56.73%

56.14%

52.57%

51.80%

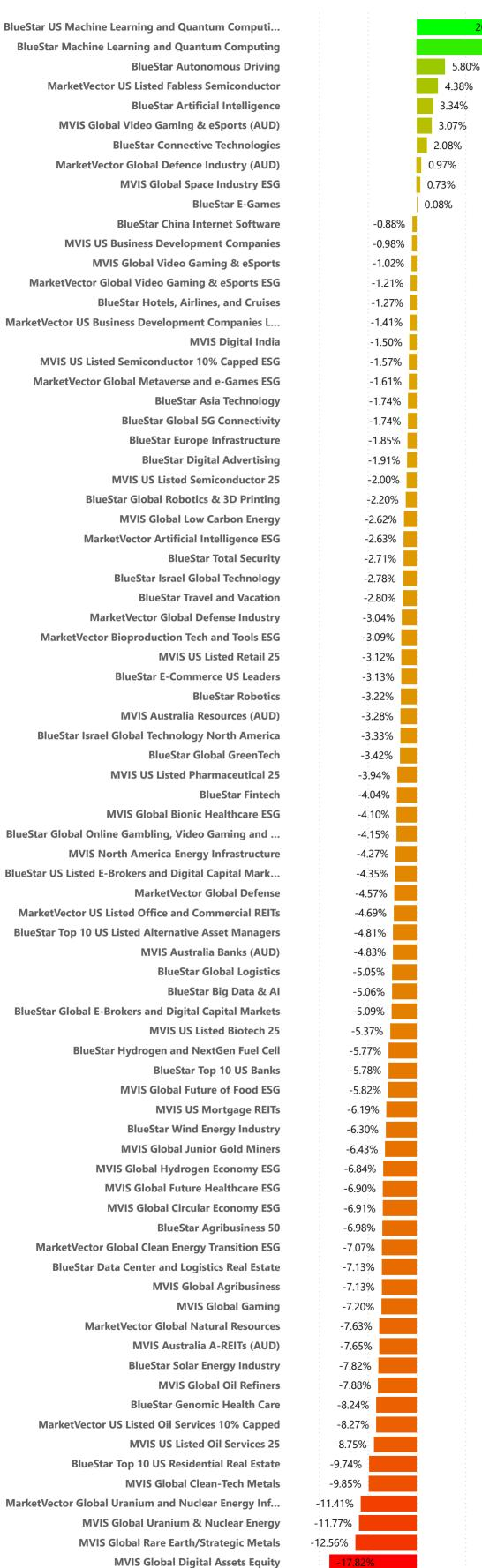
50.78%

50.66%

48.88%

48.26%



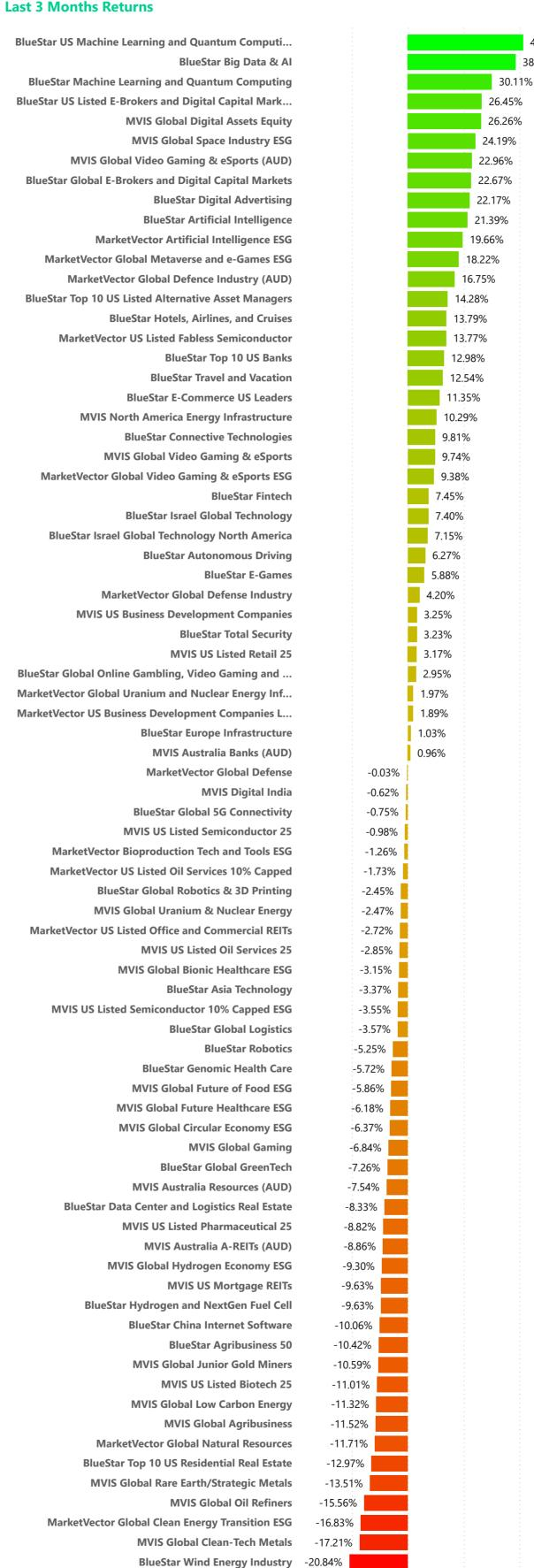


-10%

10%

20%

15.79%



BlueStar Solar Energy Industry -21.53%

-20%

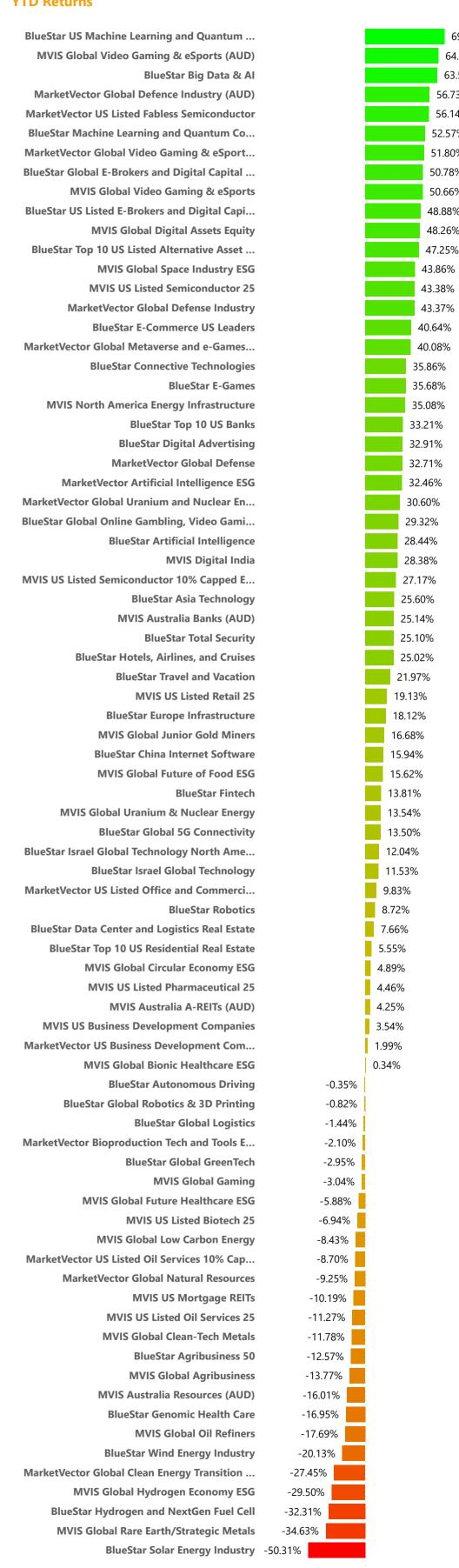
20%

40%

# **YTD Returns**

41.29%

38.61%

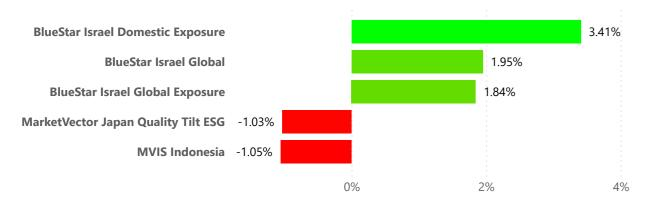


100%

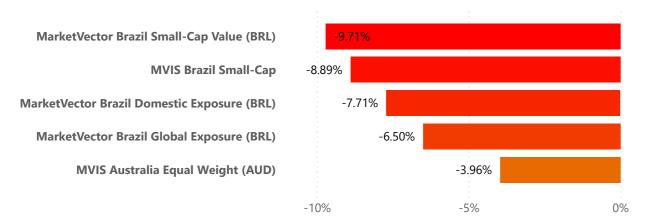
# **Top/Bottom Country Indexes Performance [Dec-2024]**



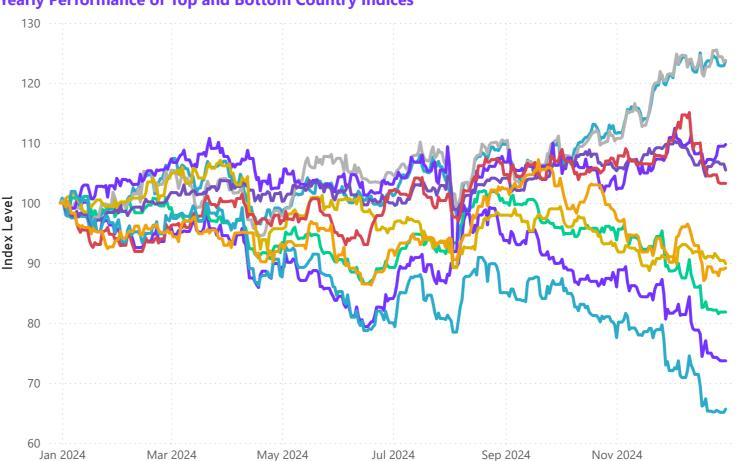
**Top 5: Monthly Returns** 



# **Bottom 5: Monthly Returns**



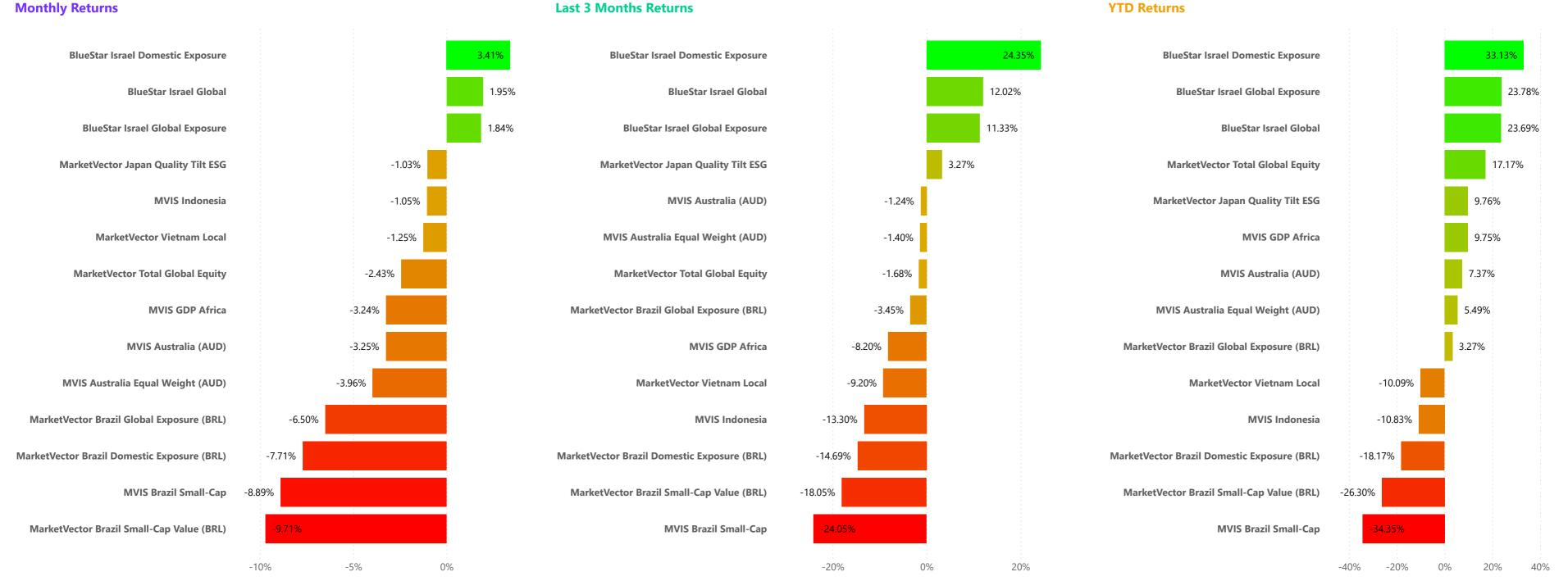
#### **Yearly Performance of Top and Bottom Country Indices**



- MarketVector Brazil Small-Cap Value (BRL)
- MarketVector Brazil Domestic Exposure (BRL)
- BlueStar Israel Global
- BlueStar Israel Global Exposure
- MarketVector Japan Quality Tilt ESG
- MVIS Australia Equal Weight (AUD)
- MarketVector Vietnam Local
- MarketVector Brazil Global Exposure (BRL)
- MVIS Brazil Small-Cap
- MVIS Indonesia

Data a/o 31 Dec 2024

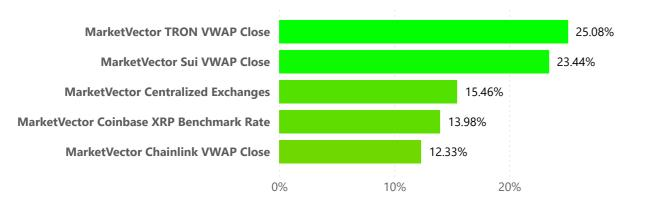




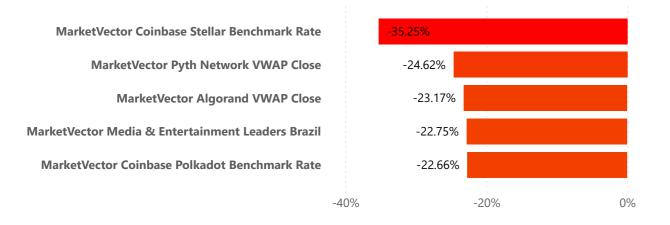
# **Top/Bottom Digital Asset Indexes Performance [Dec-2024]**



**Top 5: Monthly Returns** 



### **Bottom 5: Monthly Returns**



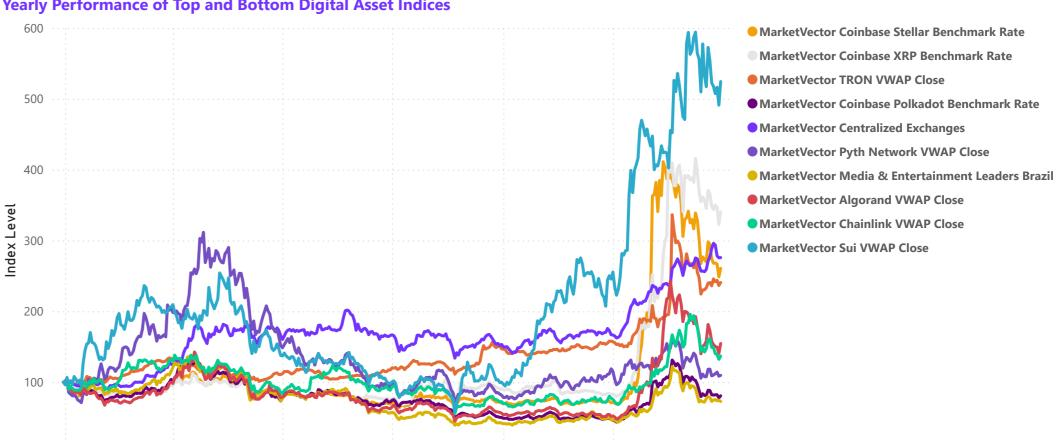


Jan 2024

Mar 2024

May 2024

Jul 2024

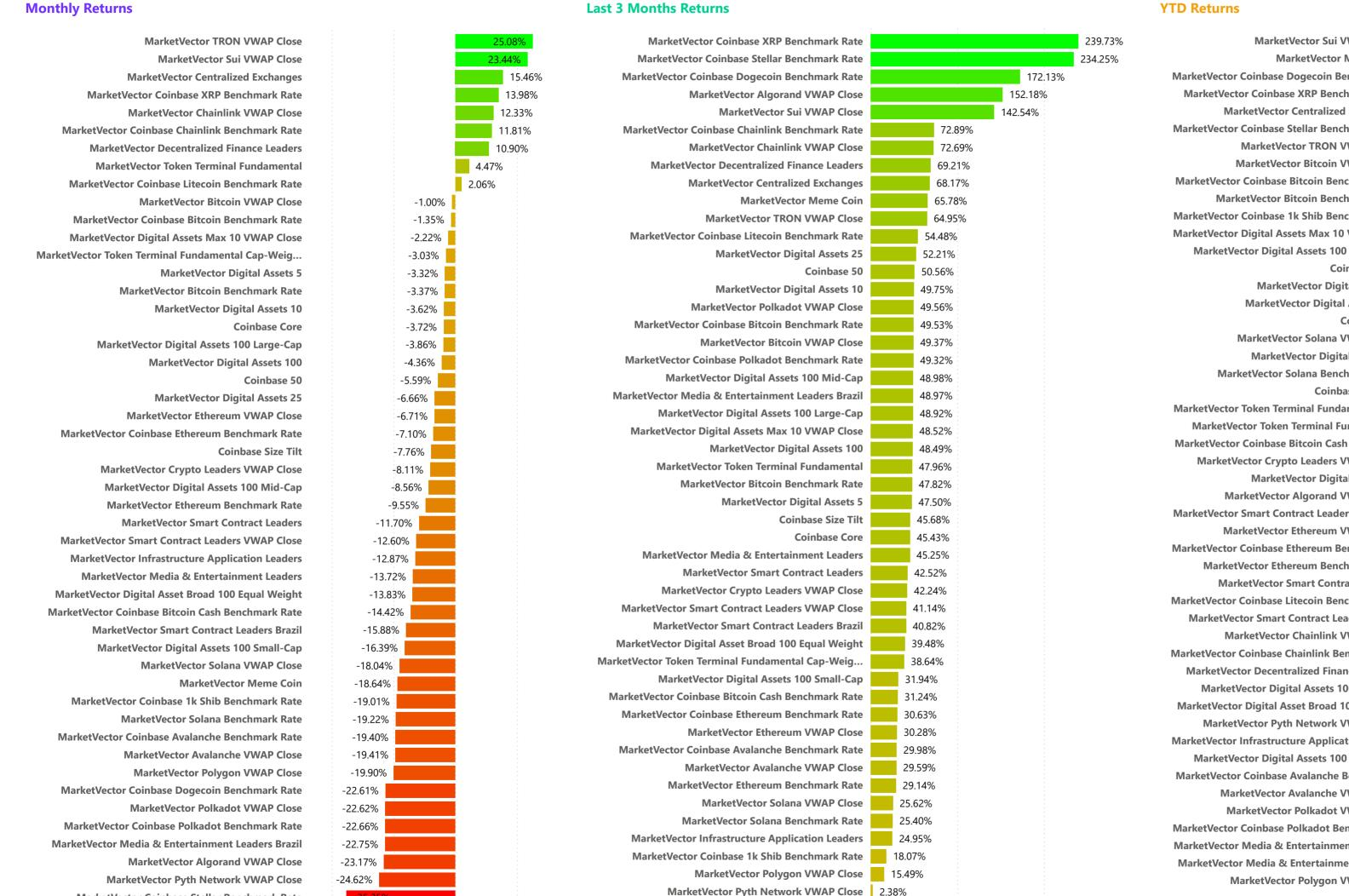


Sep 2024

Nov 2024

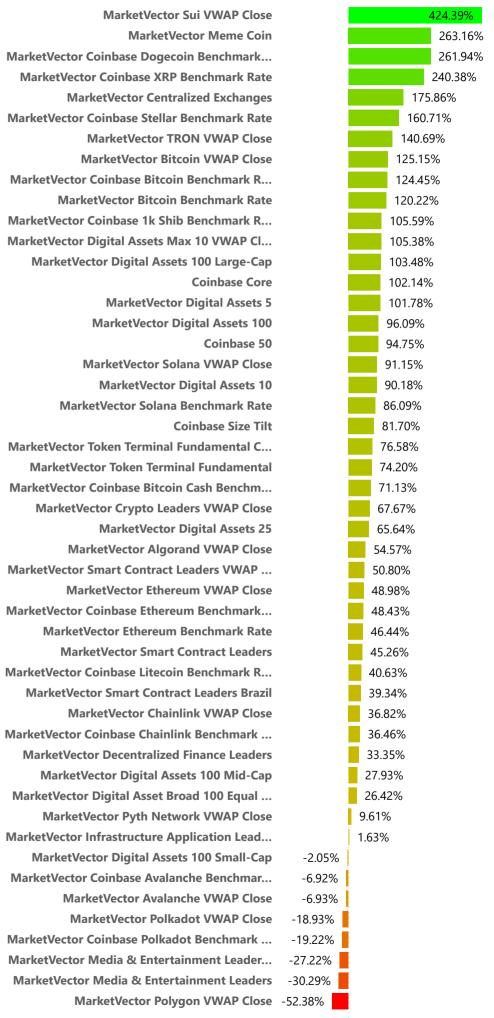
Data a/o 31 Dec 2024





100%

200%



6

MarketVector Coinbase Stellar Benchmark Rate

-40%

-20%

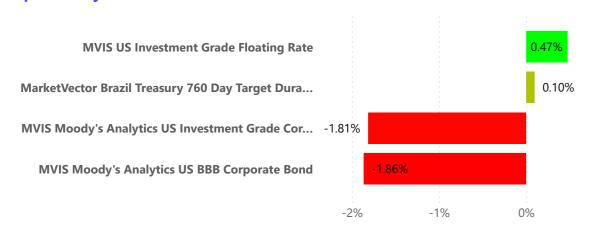
20%

500%

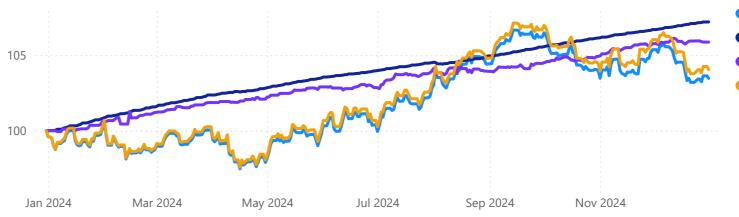
# **Top/Bottom Bond Indexes Performance [Dec-2024]**



#### **Top Monthly Returns**



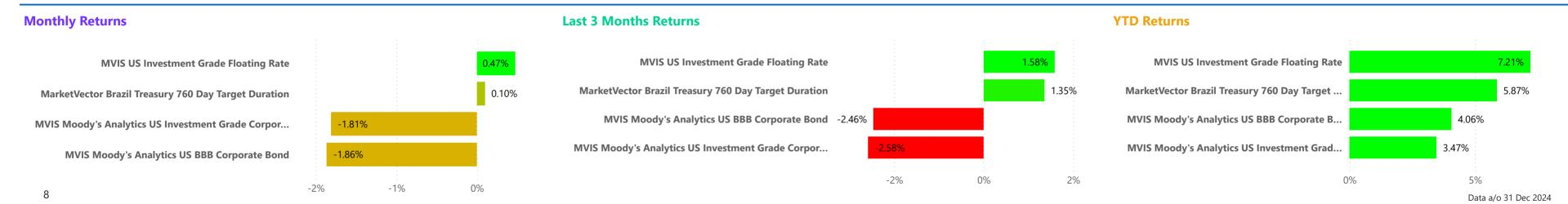
# **Yearly Performance of Bond Indices**



- MVIS Moody's Analytics US Investment Grade Cor...
- MVIS US Investment Grade Floating Rate
- MarketVector Brazil Treasury 760 Day Target Durat...
- MVIS Moody's Analytics US BBB Corporate Bond

# **Bond Indexes Performance [Dec-2024]**





#### **Disclaimers**



Copyright © 2024 by MarketVector Indexes GmbH ('MarketVector') All rights reserved. The MarketVector family of indexes (MarketVector family of indexes (Market

for any business purpose and for all use of the MarketVector<sup>TM</sup> name or name of the MarketVector<sup>TM</sup> Index. Past performance of an index is not a guarantee of future results.

It is not possible to invest directly in an index. Exposure to an asset class represented by an index is available through investable instruments based on that index. MarketVector does not sponsor, endorse, sell, promote or manage any investment fund or other investment vehicle that is offered by third parties and that seeks to provide an investment return based on the performance of any index. MarketVector makes no assurance that investment products based on the index will accurately track index performance or provide positive investment returns. MarketVector is not an investment advisor, and it makes no representation regarding the advisability of investing in any such investment fund or other investment vehicle. A decision to investment fund or other investm

Investments into crypto currencies and/or digital assets are subject to material and high risk including the risk of total loss. The calculated price is based on prices from different trading platforms. Furthermore, an investment into crypto currencies and/or digital assets may become illiquid depending on the trading platform or investment product used for the specific investment. Investors should carefully review all risk factors disclosed by the relevant trading platform or in the product documents of relevant investment products.

Prospective investors are advised to make an investment in any such fund or other vehicle only after carefully considering the risks associated with investing in such funds, as detailed in an offering memorandum or similar document that is prepared by or on behalf of the issuer of the investment fund or other vehicle. Inclusion of a security within an index is not a recommendation by MarketVector to buy, sell, or hold such security, nor is it considered to be investment advice.

All information shown prior to the index launch date is simulated performance data created from backtesting ("Simulated past performance is not actual but hypothetical performance based on the same or fundamentally the same methodology that was in effect when the index was launched. Simulated past performance may materially differ from the actual performance is no guarantee for future results.

These materials have been prepared solely for informational purposes based upon information generally available to the public from sources believed to be reliable. No content contained in these materials (including index data, ratings, credit-related analyses and data, model, software or other application or output therefrom) or any part thereof (Content) may be modified, reverse-engineered, reproduced or distributed in any form by any means, or stored in a database or retrieval system, without the prior written permission of MarketVector. The Content shall not be used for any unlawful or unauthorized purposes. MarketVector and its third-party data providers and licensors (collectively "MarketVector Parties") do not guarantee the accuracy, completeness, timeliness or availability of the Content. MarketVector Parties are not responsible for any errors or omissions, regardless of the cause, for the results obtained from the use of the Content. THE CONTENT IS PROVIDED ON AN "AS IS" BASIS. MARKETVECTOR PARTIES DISCLAIM ANY AND ALL EXPRESS OR IMPLIED WARRANTIES, INCLUDING, BUT NOT LIMITED TO, ANY WARRANTIES

OF MERCHANTABILITY OR FITNESS FOR A PARTICULAR PURPOSE OR USE, FREEDOM FROM BUGS, SOFTWARE ERRORS OR DEFECTS, THAT THE CONTENT'S FUNCTIONING WILL BE UNINTERRUPTED OR THAT THE CONTENT WILL OPERATE WITH ANY SOFTWARE OR HARDWARE CONFIGURATION. In no event shall MarketVector Parties be liable to any party for any direct, incidental, exemplary, compensatory, punitive, special or consequential damages, costs, expenses, legal fees, or losses (including, without limitation, lost income or lost profits and opportunity costs) in connection with any use of the Content even if advised of the possibility of such damages.

#### MarketVector Indexes GmbH

Frankfurt Office New York Office

Voltastr. 1 1350 Avenue of the Americas, Fl 4

60486 Frankfurt am Main New York, NY 10019 +49 (69) 4056 695 55 (646) 380 2500