February 2025

Best Performers

MarketVector
 ™

Chartpack

9.41%

BlueStar® China Internet Software Index

3.06%

MarketVector™ Vietnam Local Index

-4.29%

MarketVector™ Coinbase Litecoin Benchmark Rate 2.00%

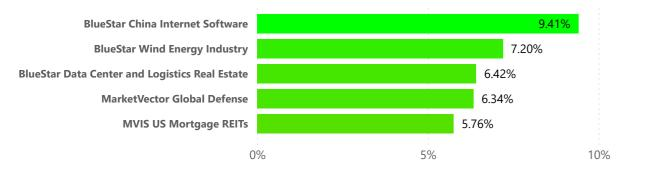
MVIS® Moody's Analytics US BBB Corporate Bond Index

18.65

Top/Bottom Sector Indexes Performance [Feb-2025]



Top 5: Monthly Returns



Bottom 5: Monthly Returns

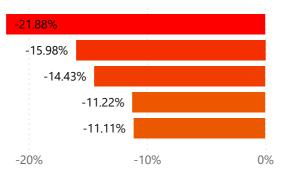
MVIS Global Digital Assets Equity

MarketVector Global Nuclear Innovators

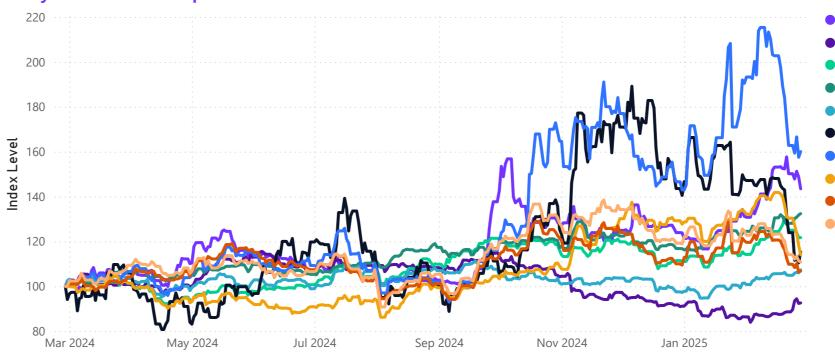
BlueStar Digital Advertising

MVIS Global Uranium & Nuclear Energy

MarketVector Global Uranium and Nuclear Energy Infrastructure



Yearly Performance of Top and Bottom Sector Indices



- BlueStar China Internet Software
- BlueStar Wind Energy Industry
- BlueStar Data Center and Logistics Real Estate
- MarketVector Global Defense
- MVIS US Mortgage REITs
- MVIS Global Digital Assets Equity
- MarketVector Global Nuclear Innovators
- BlueStar Digital Advertising
- MVIS Global Uranium & Nuclear Energy
- MarketVector Global Uranium and Nuclear Energy Infrastructure

Data a/o 28 Feb 2025



Last 3 Months Returns

9.41%

3.96%

2.84%

1.86%

1.81%

1.73%

1.41%

1.00%

0.52%

0.46%

0.43%

0.38%

0.33%

0.22%

0.15%

-0.17%

-0.52%

-0.62%

-1.01%

-1.11%

-1.36%

-1.61%

-1.70%

-1.98%

-2.05%

-2.07%

-2.18%

-2.19%

-2.37%

-2.41%

-2.58%

-2.61%

-2.96%

-3.03%

-3.07%

-3.22%

-3.47%

-3.35%

-3.71%

-3.73%

-4.07%

-4.20%

-4.22%

-4.42%

-4.47%

-4.48%

-4.50%

-4.62%

-4.63%

-4.64%

-4.99%

-4.99%

-5.03% -5.31%

-5.60%

-6.04%

-6.72%

-6.75%

-6.84%

-8.31%

-8.97%

-9.21%

-9.24%

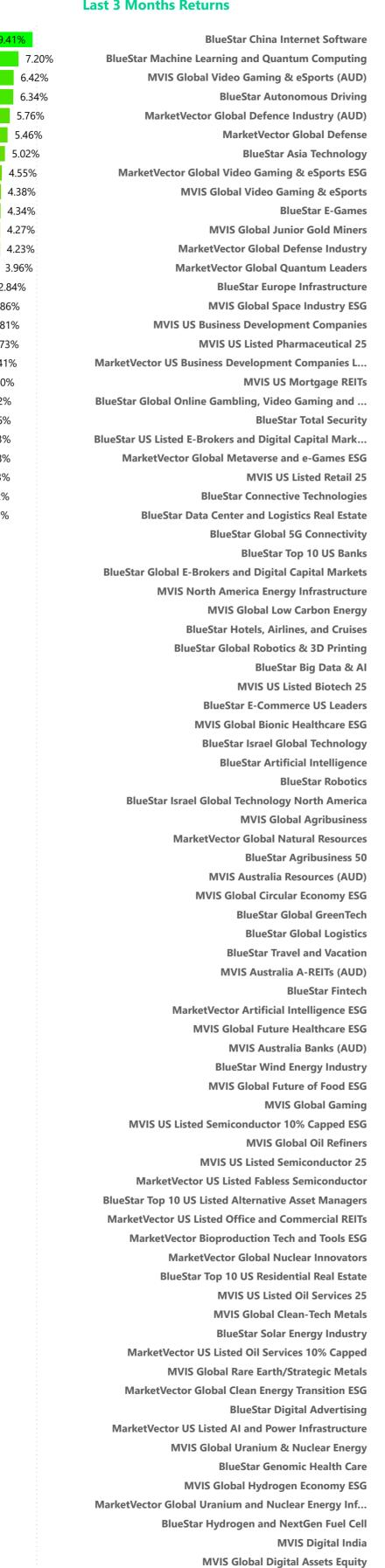
-10%

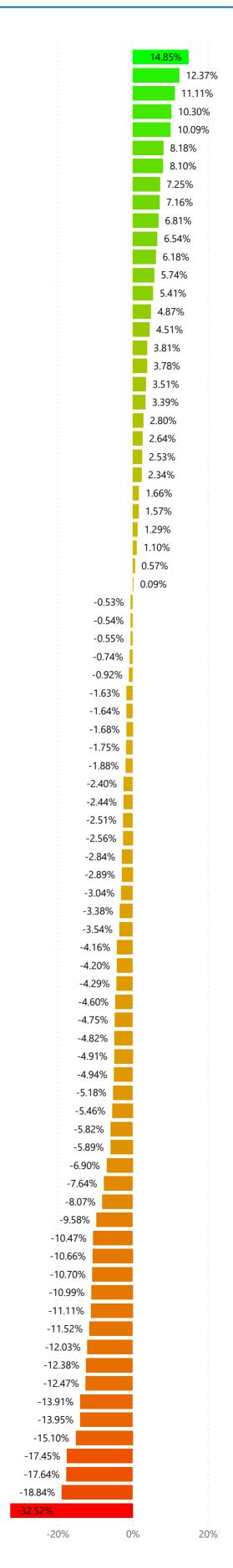
0%

10%

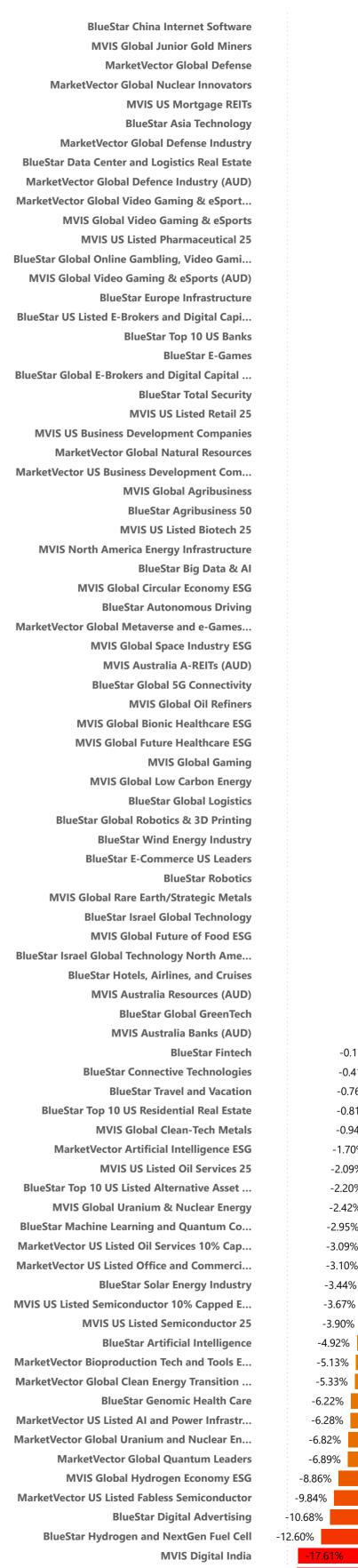
-20%

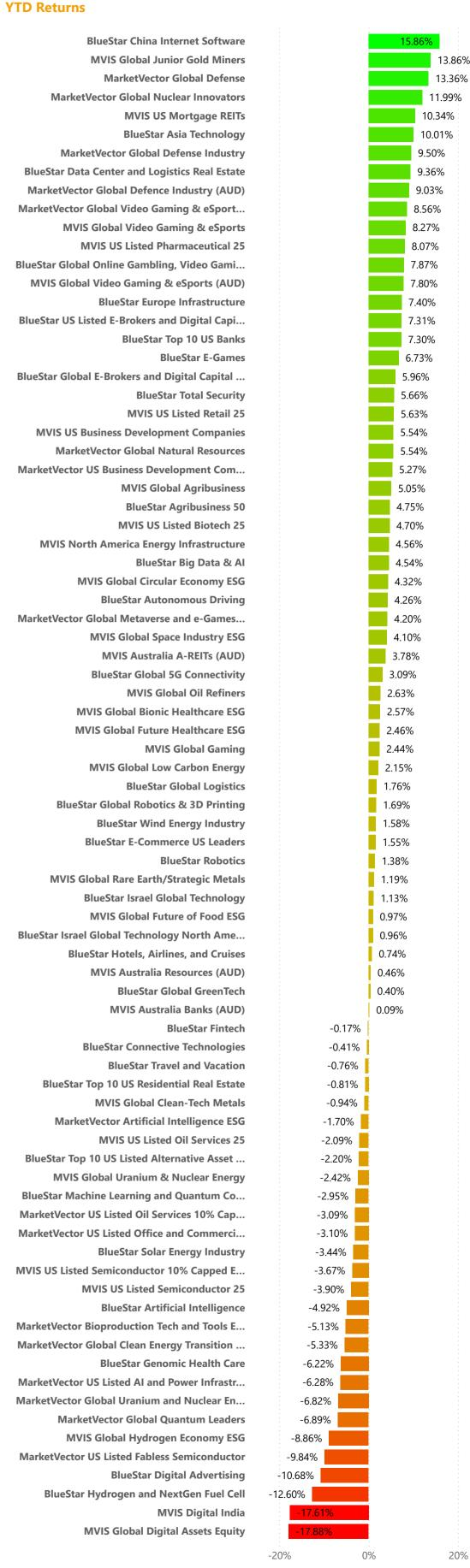
Monthly Returns	
BlueStar China Internet Software	
BlueStar Wind Energy Industry	
BlueStar Data Center and Logistics Real Estate	
MarketVector Global Defense	
MVIS US Mortgage REITs	
BlueStar Asia Technology MVIS US Listed Pharmaceutical 25	
MVIS Global Video Gaming & eSports (AUD)	
BlueStar E-Games	
MarketVector Global Video Gaming & eSports ESG	
MarketVector Global Defence Industry (AUD)	
MVIS Global Video Gaming & eSports	
MarketVector Global Defense Industry	
BlueStar Global Online Gambling, Video Gaming and	
BlueStar Europe Infrastructure	
BlueStar Autonomous Driving	
MVIS Bloods America Francisco Infractivatura	
MVIS North America Energy Infrastructure MVIS Global Gaming	
MarketVector US Business Development Companies L	
BlueStar Global 5G Connectivity	
MVIS Global Circular Economy ESG	
MarketVector Global Natural Resources	
BlueStar Total Security	
MVIS US Business Development Companies	
MVIS Global Junior Gold Miners	
BlueStar Global Logistics	
BlueStar Global GreenTech	
MVIS US Listed Biotech 25	
MarketVector Global Metaverse and e-Games ESG MVIS US Listed Retail 25	
BlueStar Top 10 US Residential Real Estate	
MVIS Global Oil Refiners	
MVIS Australia A-REITs (AUD)	
BlueStar Top 10 US Banks	
MVIS Global Agribusiness	
MVIS Global Clean-Tech Metals	
MVIS Global Future of Food ESG	
MVIS Global Space Industry ESG	
BlueStar Agribusiness 50	
MarketVector US Listed Office and Commercial REITs	
MVIS Global Rare Earth/Strategic Metals BlueStar Solar Energy Industry	
BlueStar Solar Energy Hudstry BlueStar Robotics	
BlueStar Connective Technologies	
BlueStar Big Data & Al	
BlueStar US Listed E-Brokers and Digital Capital Mark	
BlueStar E-Commerce US Leaders	
BlueStar Travel and Vacation	
MarketVector Global Clean Energy Transition ESG	
MVIS Australia Resources (AUD)	
MVIS US Listed Oil Services 25	
MarketVector US Listed Oil Services 10% Capped BlueStar Hotels, Airlines, and Cruises	
BlueStar Machine Learning and Quantum Computing	
MVIS Global Future Healthcare ESG	
MVIS US Listed Semiconductor 25	
MVIS Global Bionic Healthcare ESG	
MVIS Global Hydrogen Economy ESG	
BlueStar Fintech	
BlueStar Global E-Brokers and Digital Capital Markets	
BlueStar Global Robotics & 3D Printing	
MarketVector Artificial Intelligence ESG	
BlueStar Israel Global Technology MVIS US Listed Semiconductor 10% Capped ESG	
BlueStar Israel Global Technology North America	_
MVIS Australia Banks (AUD)	-6
BlueStar Artificial Intelligence	-6.
BlueStar Hydrogen and NextGen Fuel Cell	-6.
MarketVector Global Quantum Leaders	-6.
BlueStar Genomic Health Care	-8.31
BlueStar Top 10 US Listed Alternative Asset Managers	-8.979
MarketVector US Listed Fabless Semiconductor	-9.21%
MarketVector US Listed AI and Power Infrastructure	-9.24%
MVIS Digital India MarketVector Bioproduction Tech and Tools ESG	-10.88%
MarketVector Bioproduction Tech and Tools ESG MarketVector Global Uranium and Nuclear Energy Inf	-11.00% -11.11%
MVIS Global Uranium & Nuclear Energy	-11.11%
BlueStar Digital Advertising	-14.43%
MarketVector Global Nuclear Innovators	-15.98%
MVIS Global Digital Assets Equity	-21.88%





-40%

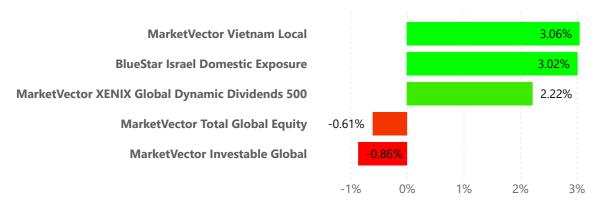




Top/Bottom Country Indexes Performance [Feb-2025]



Top 5: Monthly Returns



Bottom 5: Monthly Returns





Nov 2024

Jan 2025

May 2024

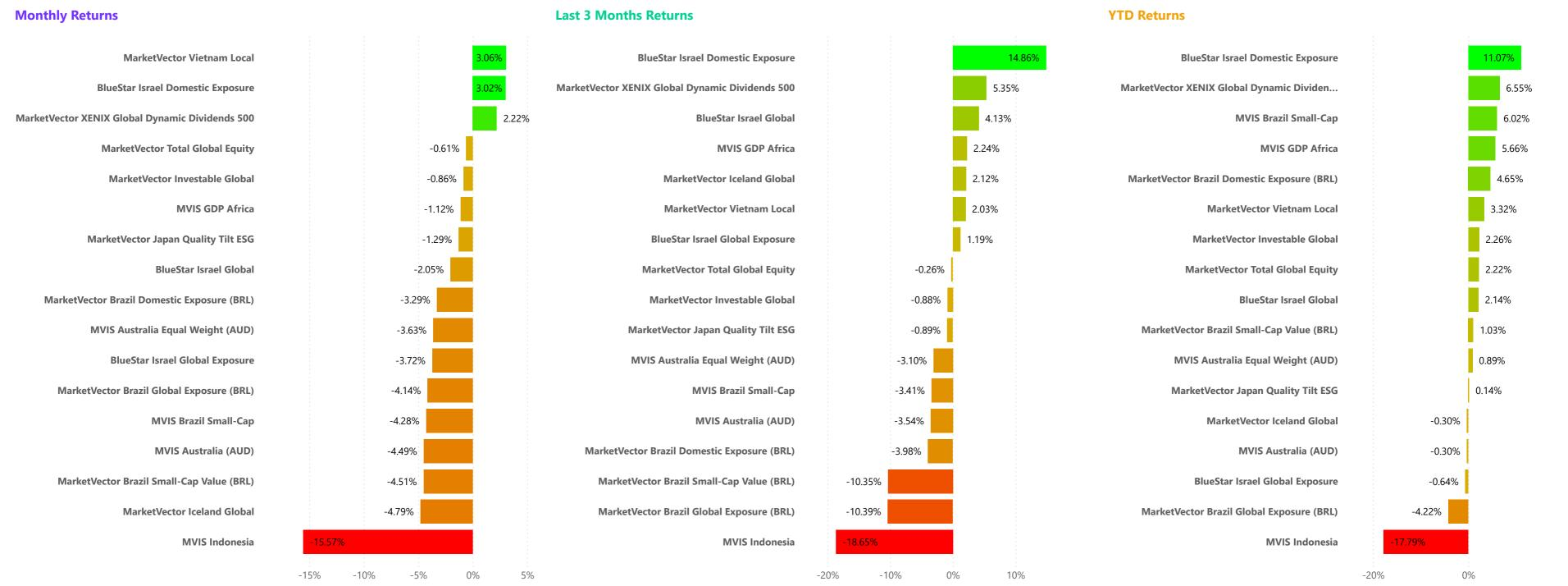
Jul 2024

Sep 2024

Data a/o 28 Feb 2025

Country Indexes Performance [Feb-2025]

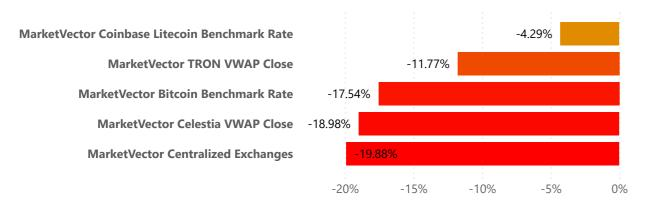




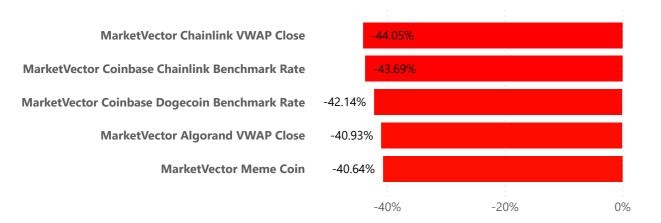
Top/Bottom Digital Asset Indexes Performance [Feb-2025]

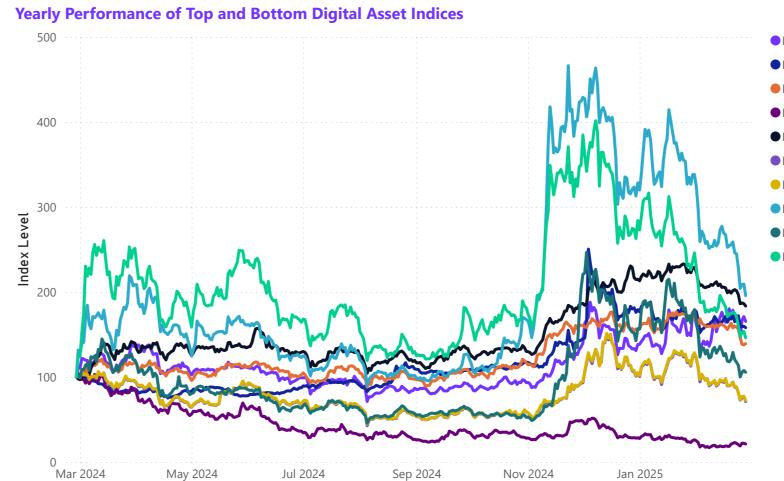


Top 5: Monthly Returns



Bottom 5: Monthly Returns





MarketVector Coinbase Litecoin Benchmark Rate

MarketVector TRON VWAP Close

MarketVector Bitcoin Benchmark Rate

MarketVector Celestia VWAP Close

MarketVector Centralized Exchanges

MarketVector Chainlink VWAP Close

MarketVector Coinbase Chainlink Benchmark Rate

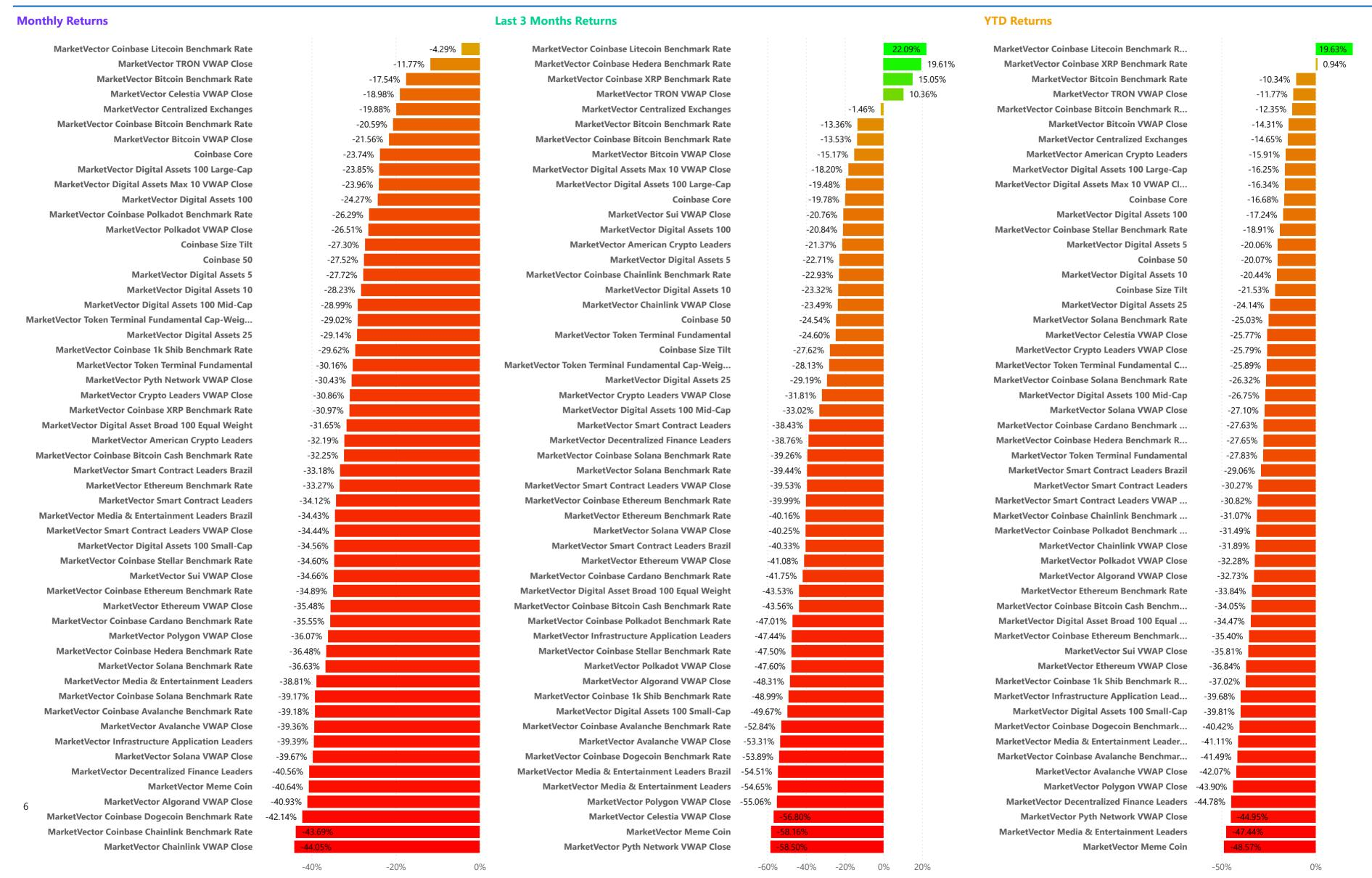
MarketVector Coinbase Dogecoin Benchmark Rate

MarketVector Algorand VWAP Close

MarketVector Meme Coin

Data a/o 28 Feb 2025

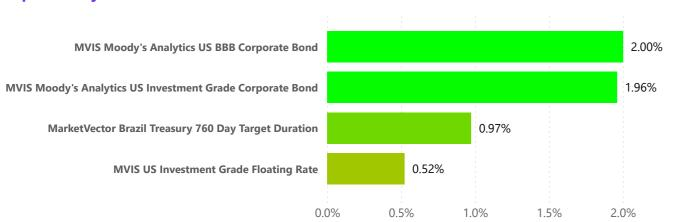




Top/Bottom Bond Indexes Performance [Feb-2025]



Top Monthly Returns

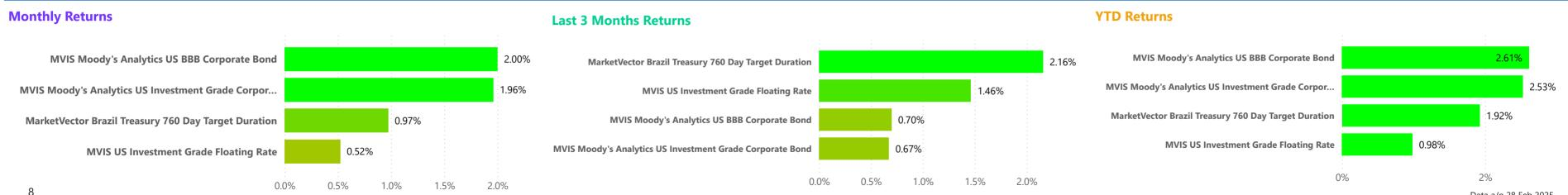


Yearly Performance of Bond Indices



Bond Indexes Performance [Feb-2025]





Disclaimers



Copyright © 2025 by MarketVector Indexes GmbH ('MarketVector') All rights reserved. The MarketVector family of indexes (MarketVector family of indexes (Market

for any business purpose and for all use of the MarketVectorTM name or name of the MarketVectorTM Index. Past performance of an index is not a guarantee of future results.

It is not possible to invest directly in an index. Exposure to an asset class represented by an index is available through investable instruments based on that index. MarketVector does not sponsor, endorse, sell, promote or manage any investment fund or other investment vehicle that is offered by third parties and that seeks to provide an investment return based on the performance of any index. MarketVector makes no assurance that investment products based on the index will accurately track index performance or provide positive investment returns. MarketVector is not an investment advisor, and it makes no representation regarding the advisability of investing in any such investment fund or other investment vehicle. A decision to investment fund or other investm

Investments into crypto currencies and/or digital assets are subject to material and high risk including the risk of total loss. The calculated price is based on prices from different trading platforms. Furthermore, an investment into crypto currencies and/or digital assets may become illiquid depending on the trading platform or investment product used for the specific investment trading platform or in the product documents of relevant investment products.

Prospective investors are advised to make an investment in any such fund or other vehicle only after carefully considering the risks associated with investing in such funds, as detailed in an offering memorandum or similar document that is prepared by or on behalf of the issuer of the investment fund or other vehicle. Inclusion of a security within an index is not a recommendation by MarketVector to buy, sell, or hold such security, nor is it considered to be investment advice.

All information shown prior to the index launch date is simulated performance data created from backtesting ("Simulated past performance is not actual but hypothetical performance based on the same or fundamentally the same methodology that was in effect when the index was launched. Simulated past performance may materially differ from the actual performance is no guarantee for future results.

These materials have been prepared solely for informational purposes based upon information generally available to the public from sources believed to be reliable. No content contained in these materials (including index data, ratings, credit-related analyses and data, model, software or other application or output therefrom) or any part thereof (Content) may be modified, reverse-engineered, reproduced or distributed in any form by any means, or stored in a database or retrieval system, without the prior written permission of MarketVector. The Content shall not be used for any unlawful or unauthorized purposes. MarketVector and its third-party data providers and licensors (collectively "MarketVector Parties") do not guarantee the accuracy, completeness, timeliness or availability of the Content. MarketVector Parties are not responsible for any errors or omissions, regardless of the cause, for the results obtained from the use of the Content. THE CONTENT IS PROVIDED ON AN "AS IS" BASIS. MARKETVECTOR PARTIES DISCLAIM ANY AND ALL EXPRESS OR IMPLIED WARRANTIES, INCLUDING, BUT NOT LIMITED TO, ANY WARRANTIES

OF MERCHANTABILITY OR FITNESS FOR A PARTICULAR PURPOSE OR USE, FREEDOM FROM BUGS, SOFTWARE ERRORS OR DEFECTS, THAT THE CONTENT'S FUNCTIONING WILL BE UNINTERRUPTED OR THAT THE CONTENT WILL OPERATE WITH ANY SOFTWARE OR HARDWARE CONFIGURATION. In no event shall MarketVector Parties be liable to any party for any direct, incidental, exemplary, compensatory, punitive, special or consequential damages, costs, expenses, legal fees, or losses (including, without limitation, lost income or lost profits and opportunity costs) in connection with any use of the Content even if advised of the possibility of such damages.

MarketVector Indexes GmbH

Frankfurt Office New York Office

Voltastr. 1 1350 Avenue of the Americas, Fl 4

60486 Frankfurt am Main New York, NY 10019 +49 (69) 4056 695 55 (646) 380 2500